Nucleosome, Recombinant Human, H3K36me3 dNuc, Non-biotinylated

Catalog No. 16-1320

Lot No. 17333001

Pack Size 50 μg

Product Description:

Mononucleosomes assembled from recombinant human histones expressed in *E. coli* (two each of histones H2A, H2B, H3 and H4; accession numbers: H2A-P04908; H2B-O60814; H3.1-P68431; H4-P62805) wrapped by 147 base pairs of 601 positioning sequence DNA. Histone H3 (created by a proprietary synthetic method) contains trimethyl-lysine at position 36. The nucleosome is the basic subunit of chromatin. The 601 sequence, identified by Lowary and Widom, is a 147-base pair sequece that has high affinity for histone octamers and is useful for nucleosome assembly.

Formulation:

Nucleosome, Recombinant Human, H3K36me3 (27.3 μ g protein weight, 50.0 μ g DNA+protein) in 29.2 μ l 10mM Tris HCl, pH 7.5, 25 mM NaCl, 1 mM EDTA, 2 mM DTT, 20% glycerol. Molarity = 8.45 μ molar. MW = 200,309.

Storage and Stability:

Stable for six months at -80°C from date of receipt. For best results, aliquot and avoid multiple freeze/thaws.

Application Notes:

Nucleosome, Recombinant Human, H3K36me3 are highly purified and are suitable for use as substrates in enzyme screening assays or for effector protein binding experiments. Nucleosome, Recombinant Human, H3K36me3 from EpiCypher does not contain free DNA which could alter assayed activities.

References Using this Product:

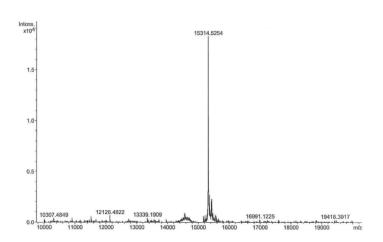
Lowary PT and J Widom (1998). J Mol Biol 276: 19-42.





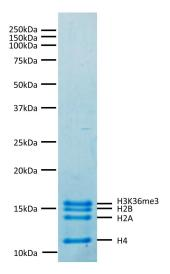


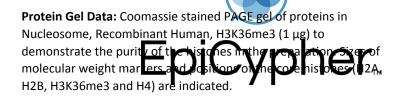
Western Blot Data: Western Analysis of Nucleosome, Recombinant Human, H3K36me3. **Top Panel:** Unmodified H3 (Lane 1) and H3K36me3 containing nucleosomes (Lane 2) were probed with an anti-H3K36me3 antibody and analyzed via ECL readout. Only the H3K36me3 sample produced a detectable signal. **Bottom Panel:** Detail from Coomassie stained gel showing unmodified (Lane 1) or H3K36me3 nucleosomes (Lane 2).

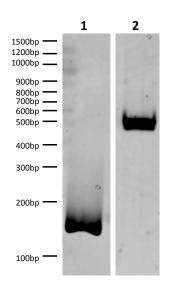


Mass Spec Data: Synthetic H3K36me3 protein analyzed by ESI-TOF mass spectrometry. Expected mass = 15,314.97 Da. Determined mass = 15,314.5 Da.

This product is for *in vitro* research use only and is not intended for use in humans or animals.







DNA Gel Data: Nucleosome, Recombinant Human, H3K36me3 resolved via native PAGE and stained with ethidium bromide to visualize DNA. **Lane 1:** Free DNA extracted from nucleosomes (200 ng). **Lane 2:** Intact nucleosomes (400 ng).