# Nucleosome, Recombinant Human, H2AK5,9,13,15ac dNuc, Biotinylated

**Catalog No.** 16-0376

**Lot No.** 21144003-02

Pack Size 50 μg

## **Product Description:**

Mononucleosomes assembled from recombinant human histones expressed in E. coli (two each of histones H2A, H2B, H3 and H4; accession numbers: H2A-P04908; H2B-O60814; H3.1-P68431; H4-P62805) wrapped by 147 base pairs of 601 positioning sequence DNA. Histone H2A (created by a proprietary semi-synthetic method) contains acetylated lysines at positions 5, 9, 13, and 15. The nucleosome is the basic subunit of chromatin. The 147 bp 601 sequence, identified by Lowary and Widom, has high affinity for histone octamers and is useful for nucleosome assembly. The DNA contains a 5' biotin-TEG group.

#### Formulation:

Nucleosome, Recombinant Human, H2AK5,9,13,15ac (27.3  $\mu$ g protein weight, 50  $\mu$ g total weight) in 47.2  $\mu$ L of 10 mM Tris HCl pH 7.5, 25 mM NaCl, 1 mM EDTA, 2 mM DTT, 20% glycerol. Molarity = 5.29  $\mu$ M. MW = 200,139.84 Da.

### **Storage and Stability:**

Stable for six months at -80°C from date of receipt. For best results, aliquot and avoid multiple freeze/thaws.

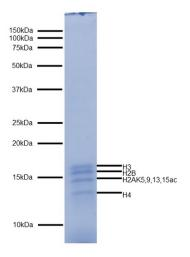
# **Application Notes:**

H2AK5,913,15ac dNucs is highly purified and suitable for a variety of applications, including use as a substrate in enzymatic assays or for effector protein binding experiments.

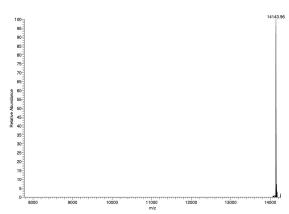
#### References:

Lowary PT and J Widom (1998). J Mol Biol 276: 19-42. Luger K et al (1999). Methods Mol Biol 119: 1-16.



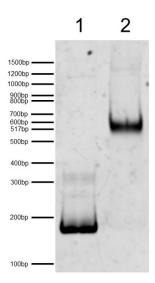


**Protein Gel Data:** Coomassie stained PAGE gel of proteins in Nucleosome, Recombinant Human, H2AK5,9,13,15ac (1  $\mu$ g) to demonstrate the purity of the histones in the preparation. Sizes of molecular weight markers and positions of the core histones (H2AK5,9,13,15ac, H2B, H3 and H4) are indicated.



Mass Spec Data: Synthetic H2AK5,9,13,15ac histone analyzed by ESI-TOF mass spectrometry. Expected mass = 14,144.29 Da. Determined mass = 14,143.96 Da.

This product is for in vitro research use only and is not intended for use in humans or animals.



**DNA Gel Data:** Nucleosome, Recombinant Human, H2AK5,9,13,15ac resolved via native PAGE gel and stained with ethidium bromide to visualize DNA. **Lane 1:** Free DNA (100 ng). **Lane 2:** Intact H2AK5,9,13,15ac containing nucleosomes (400 ng).

This product is for in vitro research use only and is not intended for use in humans or animals.